We

# Me Maria Constitution of the second s





Welcome to We Marriage™ Great Date! We Marriage™ Great Date is gaming at its best.

The Great Date will take you through 6 Steps to help you avoid the classic dilemma, "What do you want to do?" "I don't know. What do you want to do?" This Great Date is NOT therapy, it's fun. Why?

Because marriage is supposed to be fun.

#### **Table of Contents**

- Step 1... Select a Me
- Step 2... Game Set-Up
- Step 3... Choose a Controller
- Step 4... Dinner Drive
- Step 5... Dine Time
- Step 6... Save the Data

#### **▲** WARNING – FAINTING

- Some people may experience dizziness or fainting triggered by the fun and words of affirmation experienced while playing We Marriage™ Great Date.
- This may be a sign of a serious condition called Dateless Marriage Syndrome. If you experience these side effects, play this game often until the symptoms subside.

#### A CAUTION - FIGHTING

 Ironically, some people experience conflict while playing We Marriage<sup>™</sup>
 Great Date. This can be avoided by focusing on your spouse, not taking yourself too seriously and laughing often.




### STEP 1: Select a

Choose the character you want your spouse to play on this Great Date.

#### **Wives**



Flirty Frieda
Powered by
unexpected, sassy
displays of affection



Wordy Wendy
Powered by
mesmerizing
affirmation of her man



Comedic Carla
Powered by enormous
amounts of alluring,
hypnotic humor

#### **Husbands**



Funny Fred
Powered by massive
amounts of
magnetic, alluring
humor



Tuned-in Tom

Powered by massive amounts of affirmation and seductive listening skills



Romantic Rob
Powered by massive
amounts of sexy,
flirtatious chivalry

#### STEP 2: Game Set-Up

. START

Press the start button by surprising one another.



#### **Wives**

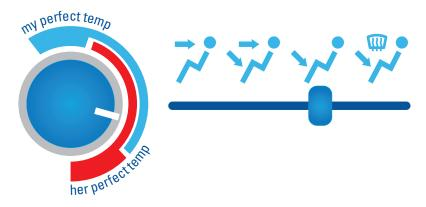
Disappear to change your appearance. You choose the degree of difficulty.



- Take no more than ten minutes.
- At the end of ten minutes, be listening for your man to arrive at the front door.

#### **Husbands**

Disappear to prepare the Love Machine for departure by cranking the vehicle to adjust the temperature to the Perfection Setting.



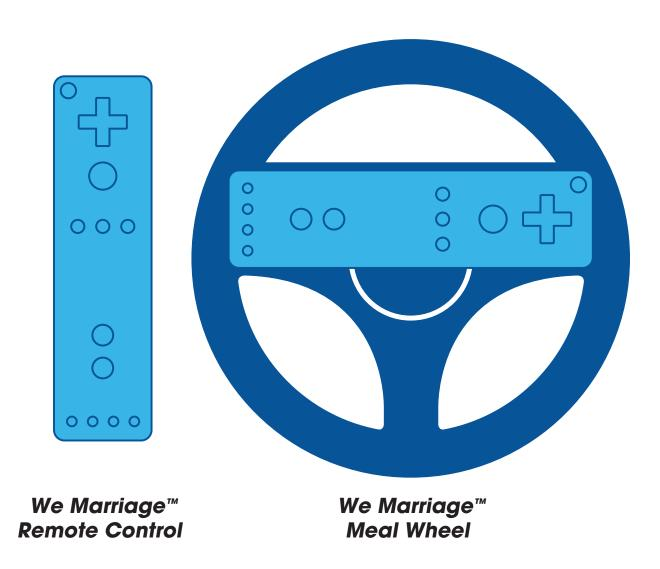
Hint: If needed, tidy the interior.

- Take no more than ten minutes.
- At the end of the 10 minutes, ring your doorbell and pick up your lady.

#### STEP 3: Choose a Controller

We Marriage™ Remote Control is for the player who will guide the game.

We Marriage™ Meal Wheel is for the player who typically does NOT prepare/plan meals.



#### STEP 4: Dinner Drive

#### **Controls**

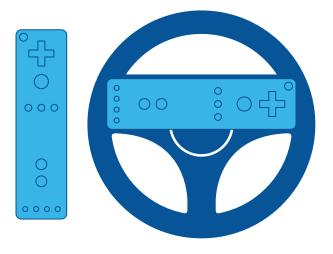
The player with the We Marriage™ Meal Controller drives to the restaurant without telling the other player where they are going.

#### **AWARNING**

Choose a restaurant that will NOT create financial tension between players.

#### **Play Time**

On the drive, the player with the We Marriage™ Remote Control reads the questions on the following page. Check a box for yourself and the other player.



#### **STEP 4: Dinner Drive Questions**

You must choose one from each "Would You Rather?"

	Wives	Husbands
Be as BIG as King Kong? Be as BIG as a mouse?		
Go one week WITHOUT taking a shower? Go one week WITHOUT brushing your teeth?		
Be sucked into a <i>Pirates of the Caribbean</i> mov Be sucked into a <i>Star Wars</i> movie?	ie?	
Be born with an elephant trunk? Be born with an giraffe neck?		
Not eat sugar for a week? Not eat meat for a week?		
Always wear earmuffs? Always wear a nose plug?		
Be the sand castle? Be the wave?		
Hear every conversation? Take back anything you say?		
Only be able to whisper? Only be able to shout?		

#### STEP 5: Dine Time

#### **Controls**

• In order to play *Dine Time* on the following page, the player with the We Marriage<sup>™</sup> Meal Controller brings this instruction book into the restaurant.

Note: During your meal, distractions are your enemy. If you choose to answer your mobile phone during this step of the game, you lose points.

• Once you have entered the restaurant, the player with the We Marriage™ Remote Control reads the following fill in the blanks.

#### **AWARNING**

Some players have to process their answers a little longer than others. Points will be deducted if players don't allow each other the time they need to think about the question.



#### **STEP 5: Dine Time**

I like the way your looks tonight.
• If I could relive one of our dates before we got married, it would be
• Of all the people in the world, I decided that you were the one I wanted to marry because
• One of your most lovable characteristics is
• One of my favorite times in our marriage was
• One of my favorite things that we have in common is
• One of the things you do that I appreciate most is
• I am most proud of you because
<ul> <li>What part about our marriage do you think makes God smile?</li> </ul>
• If I could pray for you about one thing, what would it be?

#### STEP 6: Save the Data

#### **Controls**

The player with the We Marriage™ Meal Controller drives to a different location for dessert without telling the other player where they are going.

Note: Dessert can range from a stop at the convenience store, to a ice cream shop, to a nice restaurant, to infinity and beyond.

During this step, players will separate.

•The player with the We Marriage™ Remote Control, secretly purchases the other player's dessert, while the player with the We Marriage™ Remote Control is leaving the following fill in the blank voicemail on their spouse's phone. Upon completion, you will trade this task.

but after tonight I am going to occasionally call you a new pet name.
I know I don't always show it, but I love it that we are on each other's team because I think you are
One of the things that I think makes us a great team is
I'm sorry that I sometimes instead of
No matter what, you and I will win the game because
You plus Me equals We! new pet name
PS – From now on. I want my new pet name to be

## STEP 7: FREE PLAY

Throw both controllers away.
You can end the game however you like...
Oh Yeah.

